## Request Universal Drug Screening for Students

## STEPS V4

This document will guide you on how you can request your Drug screening via Exxat through Universal .

1. Click the "Compliance" button on the landing page:



2. Select the Universal Drug Screening document from the list of document to Get Started.



3. Click the + icon next to the "Universal Details" in the centre screen to begin the process

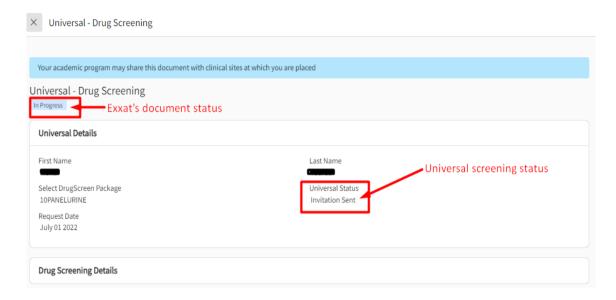


4. On the right, a sidebar will open allowing you to select a package(s). Click on the "Radio button' and this will enable the "Request Screening" button for you to continue.





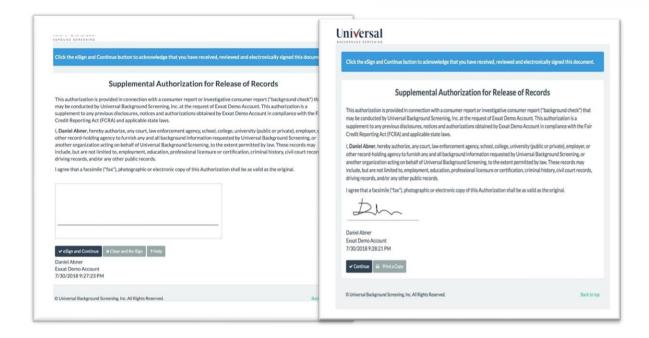
5. After you submit the request, the **document status** will show "In **Progress**" and the Universal Status will be "Invitation Sent".

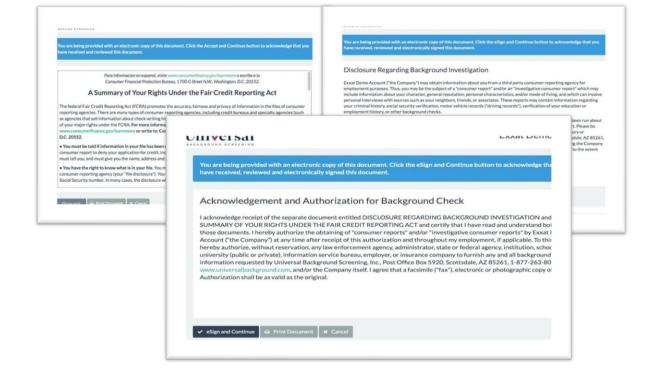


6. You will receive an email from Universal. Upon clicking on the link in the email, it will now direct you to Universal's website where you will complete and submit the application.



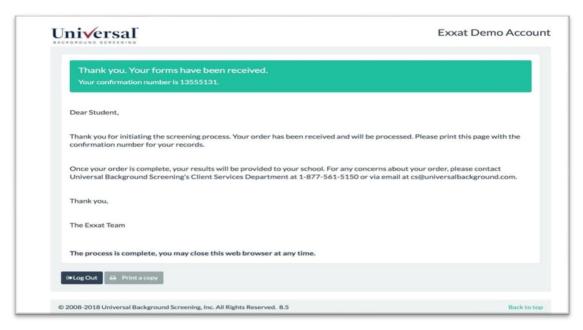




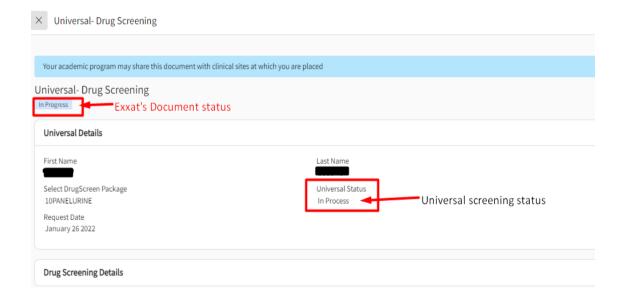




7. Once you submit the application, you will see this confirmation on the screen. Please print this page for your records since you will not receive any other confirmation email from Universal.

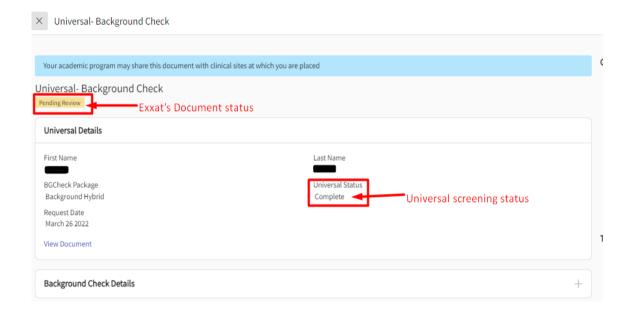


8. Once you submit the application, the **document status** will continue to show 'In progress' but the Universal status will now show as "In process"

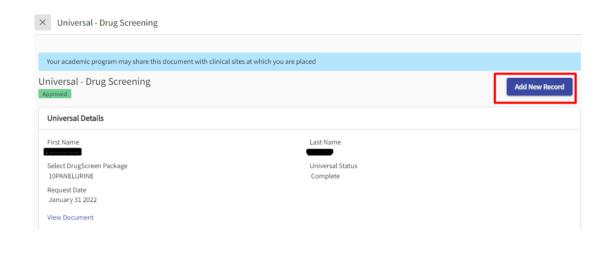




9. Once the results have been received and automatically uploaded in Exxat, the **document status** will show 'Pending Review' and Universal status will be seen as "Complete".



10. Once your documented has been reviewed, the **document status** will change to 'Approved' and Universal status will remain as 'Complete'. To request an additional screening, click "Add New Record" button and follow the same steps that you did to request your first screening.



## Notes:

Once you submit your application, you have to go to the lab to submit a sample. After you submit your sample, it will take up to 2 weeks for your results to be received and uploaded to Exxat.



## If it has been over 2 weeks please email approve@exxat.com.

**11.** If the universal screening status of the background check is 'Invitation sent or Pending student information', you will be able to request Universal-Drug screening only after your background check displays 'In process' universal screening status.

